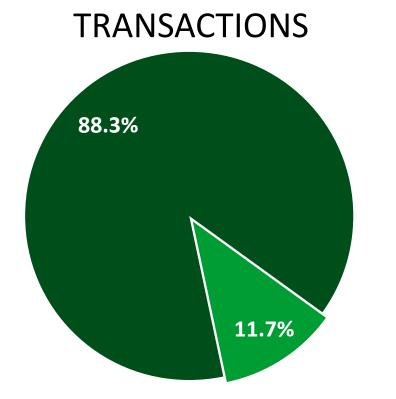
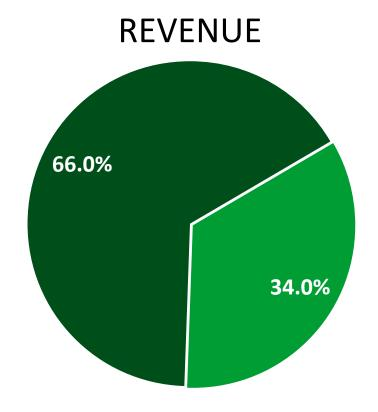


## **Commercial Vehicle Strategic Plan**

November 18, 2014

### **2013 Transactions and Revenue**





- Commercial vehicles
- Passenger cars



### **Commercial Vehicle Toll Increase**

#### Background

- Increase for commercial vehicles established by Board vote in 2008
- Effective January 1, 2015
- 2012 toll increase did not apply to trucks
- Previous commercial vehicle toll rate increase was January 2005 10 years ago
- 10 p.m. to 6 a.m. travelers get an average discount of more than 25 percent over daytime travelers

#### Plan

- Ongoing communication with trucking industry associations
- Signage at toll plazas systemwide (December 1 installation)
- Tollbooth posters and brochures
- Tollway website and updated Trip Calculator
- Legal notices in local newspapers



# **Survey Outreach Effort**



#### 2,398 Online Surveys

- Commercial I-PASS customers
  - Drivers
  - Dispatch
  - Logistics
  - Owner-operators
  - Small business owners



#### **755 Field Intercept Surveys**

- Seven Regional truck stops
- Three oases
- Drivers-only focus



#### **18 Industry Interviews**

- Medium and large businesses
- Industry groups
- Policy and research



# **Survey Outreach Findings**

#1

Reason for avoiding the Illinois Tollway: Congestion

TOP 3

Reasons for choosing the Illinois Tollway: (1) Shortest route, (2) Least congested and (3) Travel time reliability

65%

Surveyed drivers indicating that the Illinois Tollway needs to provide more short- and long-term truck parking

89%

Respondents interested in receiving travel information/conditions from the Illinois Tollway

#1

**Priority for all respondents: Congestion mitigation** 



# **Industry Interview Findings**

### **PRIMARY CONCERNS**

Increasing congestion

More stringent federal regulation

Driver shortage

### **PRIORITIES**

Congestion mitigation

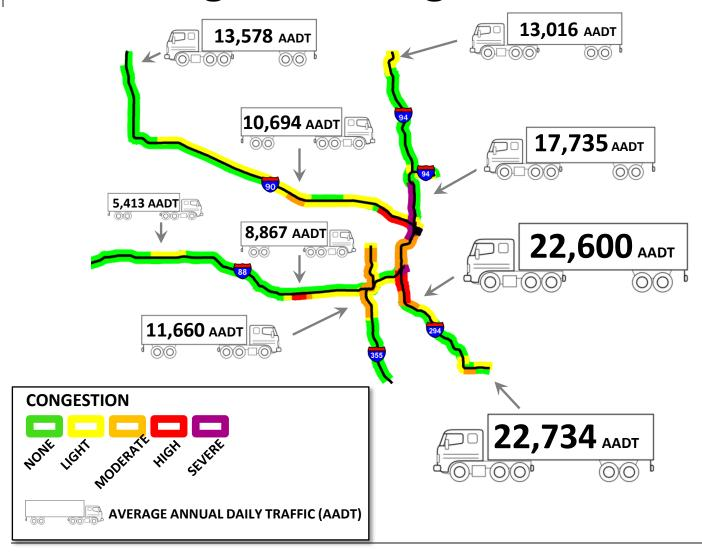
Truck parking

Enhanced account management/customer service

Ongoing dialog with trucking industry



## 2013 Usage and Congestion





### **Discussion**

- What should be the guiding principles for a commercial vehicle strategic plan?
- What should be our priorities?
- Which concerns should be addressed and how?





### **THANK YOU**



**Appendix** 

# **Commercial Vehicle Toll Rates**

Truck (Five-Axle) Published Toll Rates by Agency, Electronic (I-Pass for Illnois Tollway)		
Agency	\$ / Mile (Facility Weighted)	Last Toll Rate Char
Skyway Concession Company (IL)	2.692	January 1, 20
Adams Avenue Parkway, Inc (UT)	2.500	June 27, 20
Harris County Toll Road Authority (TX)	1.981	September 7, 20
Northwest Parkway, LLC (CO)	1.474	January 1, 20
Fransportation Corridor Agencies (CA)	1.283	July 1, 20
Central Texas Regional Mobility Authority (TX)	1.160	May 17, 2
E-470 Public Highway Authority (CO)	1.136	January 1, 2
foll Road Investors Partnership II (VA)	1.086	April 11, 2
Cameron County Regional Mobility Authority (TX)	0.870	June 5, 2
Maryland Transportation Authority (MD)	0.850	January 1, 2
Fort Bend County Toll Road Authority (TX)	0.824	April 15, 2
Metropolitan Washington Airports Authority (VA)	0.784	January 1, 2
North Carolina Turnpike Authority (NC)	0.718	January 1, 2
DBi Services (VA)	0.710	January 3, 2
Texas Department of Transportation (TX)	0.672	April 1, 2
ampa-Hillsborough County Expressway Authority (FL)	0.667	September 17, 2
lorida Turnpike Enterprise (FL)	0.666	July 1, 2
North Texas Tollway Authority (TX)	0.663	May 11, 2
SH 130 Concession Company, LLC (TX)	0.631	April 1, 2
Miami-Dade Expressway Authority (FL)	0.615	July 21, 2
Osceola County (FL)	0.565	April 1, 2
South Carolina Department of Transportation (SC)	0.551	March 30, 2
San Diego Association of Governments (CA)	0.550	June 30, 2
Connector 2000 Association (SC)	0.531	January 1, 2
Forth East Texas Regional Mobility Authority (TX)	0.512	April 1, 2
Delaware Department of Transportation (DE)	0.512	August 1, 2
linois State Toll Highway Authority (IL)	0.511	January 1, 2
	0.487	
Pennsylvania Tumpike Commission (PA)	0.487	January 5, 2
City of Chesapeake (VA)		May 1, 2
Aid-Bay Bridge Authority (FL)	0.400	January 6, 2
lew Jersey Turnpike Authority (NJ)	0.385	January 1, 2
llinois State Toll Highway Authority (IL)	0.351	January 1, 2
South Jersey Transportation Authority (NJ)	0.341	May 18, 2
Orlando-Orange County Expressway Authority (FL)	0.336	July 1, 2
Massachusetts Department of Transportation (MA)	0.332	October 15, 2
entral Florida Expressway Authority (FL)	0.325	July 1, 2
tichmond Metropolitan Authority (VA)	0.294	September 8, 2
ew York State Thruway Authority (NY)	0.266	January 3, 2
ndiana Toll Road Concession Company (IN)	0.253	July 1, 2
faine Turnpike Authority (ME)	0.237	November 1, 2
lew Hampshire Department of Transportation (NH)	0.209	July 1, 2
oklahoma Turnpike Authority (OK)	0.195	August 4, 2
Vest Virginia Parkways, Economic Development, and Tourism Authority (WV)	0.184	August 1, 2
lorida Department of Transportation (FL)	0.177	July 1, 2
rirginia Department of Transportation (VA)	0.150	July 1, 1
Ohio Tumpike and Infrastructure Commission (OH)	0.149	January 1, 2
ansas Tumpike Authority (KS)	0.128	February 1, 2
Grand Total	0.622	, ,

